

Sample Report

REPORT

BACK TEST TIME FRAME

RESET OPTIONS REPRESENTED

DATE

11/2011 - 11/2021

ANNUAL BIENNIAL

LOWEST AM BEST RATING: B+

STATE: ALL

11/16/21


PREMIUM: \$100,000

This report represent the top performing Fixed Indexed Annuity Crediting Methods based upon the sorting criteria selected for this report. The rates used for this report are updated at the beginning of every month and can be changed without warning. Hypothetical returns, like the ones represented in this report, should not be the only criteria used when selecting a Fixed Indexed Annuity product. All features of a particular product should be considered along with the performance information represented in this report.

SURRENDER TERMS INCLUDED IN THIS REPORT

7yr

_					Тор	30	of	40	eligib	le cred	iting me	ethods
	CARRIER/PRODUCT	BEST	TERM	INDEX/RESET/CREDITING METHOD		BONUS	TRIG	CAP	SPREAD	PAR	FEE	RETURN
1	SILAC Denali 7	B+	7	*Credit Suisse RavenPack/Annual/Point To Point		0.00%	0.00%	0.00%	0.00%	115%	0.00%	7.67%
2	SILAC Denali 7	B+	7	*Credit Suisse RavenPack Boost/Annual/Point To Point		0.00%	0.00%	0.00%	0.00%	100%	0.00%	7.43%
3	SILAC Denali 7	B+	7	*Barclays Atlas 5/Annual/Point To Point		0.00%	0.00%	0.00%	0.00%	110%	0.00%	6.78%
4	SILAC Denali 7 SV	B+	7	*Credit Suisse RavenPack/Annual/Point To Point		0.00%	0.00%	0.00%	0.00%	100%	0.00%	6.68%
5	SILAC Denali 7 SV	B+	7	*Credit Suisse RavenPack/Annual/Point To Point		0.00%	0.00%	0.00%	0.00%	100%	0.00%	6.68%
6	SILAC Denali 7	B+	7	*Barclays Atlas 5 Boost/Annual/Point To Point		0.00%	0.00%	0.00%	0.00%	100%	0.00%	6.62%
7	SILAC Denali 7 SV	B+	7	*Barclays Atlas 5/Annual/Point To Point		0.00%	0.00%	0.00%	0.25%	100%	0.00%	5.95%
8	SILAC Denali Bonus 7 SV	B+	7	*Credit Suisse RavenPack/Annual/Point To Point		5.00%	0.00%	0.00%	1.25%	100%	0.00%	5.94%
9	SILAC Denali Bonus 7	B+	7	*Credit Suisse RavenPack/Annual/Point To Point		5.00%	0.00%	0.00%	1.25%	100%	0.00%	5.94%
10	SILAC Denali 7 SV	B+	7	*Barclays Atlas 5/Annual/Point To Point		0.00%	0.00%	0.00%	0.00%	95%	0.00%	5.87%
11	SILAC Denali 7	B+	7	S&P 500/Annual/Point To Point		0.00%	0.00%	0.00%	0.00%	40%	0.00%	5.81%
12	SILAC Denali 7	B+	7	S&P 500/Annual/Monthly Average		0.00%	0.00%	0.00%	3.00%	100%	0.00%	5.70%
13	SILAC Denali 7	B+	7	S&P 500/Annual/Monthly Sum		0.00%	0.00%	2.25%	0.00%	100%	0.00%	5.65%
14	SILAC Denali Bonus 7 SV	B+	7	*Credit Suisse RavenPack/Annual/Point To Point		5.00%	0.00%	0.00%	0.00%	75%	0.00%	5.53%
15	SILAC Denali Bonus 7	B+	7	*Credit Suisse RavenPack/Annual/Point To Point		5.00%	0.00%	0.00%	0.00%	75%	0.00%	5.53%
16	SILAC Denali 7	B+	7	S&P 500/Annual/Monthly Average		0.00%	0.00%	0.00%	0.00%	65%	0.00%	5.37%
17	SILAC Denali Bonus 7	B+	7	*Barclays Atlas 5/Annual/Point To Point		5.00%	0.00%	0.00%	1.50%	100%	0.00%	5.34%
18	SILAC Denali Bonus 7	B+	7	*Barclays Atlas 5/Annual/Point To Point		5.00%	0.00%	0.00%	0.00%	75%	0.00%	5.16%
19	SILAC Denali Bonus 7 SV	B+	7	*Barclays Atlas 5/Annual/Point To Point		5.00%	0.00%	0.00%	1.75%	100%	0.00%	5.13%
20	SILAC Denali 7 SV	B+	7	S&P 500/Annual/Point To Point		0.00%	0.00%	0.00%	0.00%	35%	0.00%	5.09%
21	SILAC Denali 7 SV	B+	7	S&P 500/Annual/Monthly Average		0.00%	0.00%	0.00%	4.00%	100%	0.00%	5.02%
22	SILAC Denali Bonus 7	B+	7	S&P 500/Annual/Monthly Average		5.00%	0.00%	0.00%	5.00%	100%	0.00%	4.95%
23	SILAC Denali Bonus 7 SV	B+	7	*Barclays Atlas 5/Annual/Point To Point		5.00%	0.00%	0.00%	0.00%	70%	0.00%	4.85%
24	SILAC Denali 7	B+	7	S&P 500/Annual/Point To Point		0.00%	0.00%	5.50%	0.00%	100%	0.00%	4.85%
25	SILAC Denali 7 SV	B+	7	S&P 500/Annual/Monthly Sum		0.00%	0.00%	2.00%	0.00%	100%	0.00%	4.78%
26	SILAC Denali 7	B+	7	S&P 500/Annual/Monthly Average		0.00%	0.00%	6.50%	0.00%	100%	0.00%	4.67%
27	SILAC Denali Bonus 7 SV	B+	7	S&P 500/Annual/Monthly Average		5.00%	0.00%	0.00%	5.50%	100%	0.00%	4.66%
28	SILAC Denali 7 SV	B+	7	S&P 500/Annual/Monthly Average		0.00%	0.00%	0.00%	0.00%	55%	0.00%	4.56%
29	SILAC Denali Bonus 7	B+	7	S&P 500/Annual/Monthly Sum		5.00%	0.00%	1.75%	0.00%	100%	0.00%	4.43%
30	SILAC Denali Bonus 7	B+	7	S&P 500/Annual/Monthly Average		5.00%	0.00%	0.00%	0.00%	45%	0.00%	4.25%



*Uses Partial Hypothetical Back-Testing

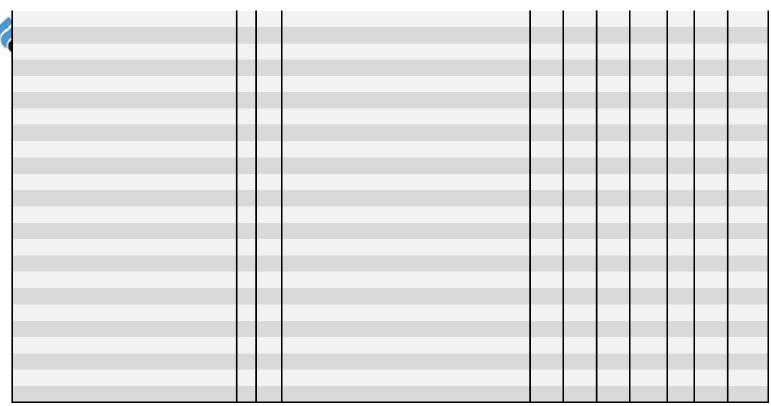
Powered by: INDEXALYZER

*For agent use and allocation reccomendation purposes only. The Index Resource Center LLC and all affiliated companies will not be responsible for inaccuracies in this report. Rates are based on index movements starting ten years ago on the first business day of the month stated on this report moving forward ten years. Initial method rates are used. Future carrier rate changes are not considered. Crediting methods represented in this report may not be available in all states. The carrier(s) (insurance company/companies) listed on this report do not represent, nor claim any assistance to the methods used, the data used, or the calculations used for the data on this report. Rates are all based upon maximum premium bands and maximum bonus. Bonuses may vary by

PAGE 1 11/16/21

Sample Report Continued

CARRIER/PRODUCT	BEST	TERM	INDEX/RESET/CREDITING METHOD	BONUS	TRIG	CAP	SPREAD	PAR	FEE	RETURN



*Uses Partial Hypothetical Back-Testing

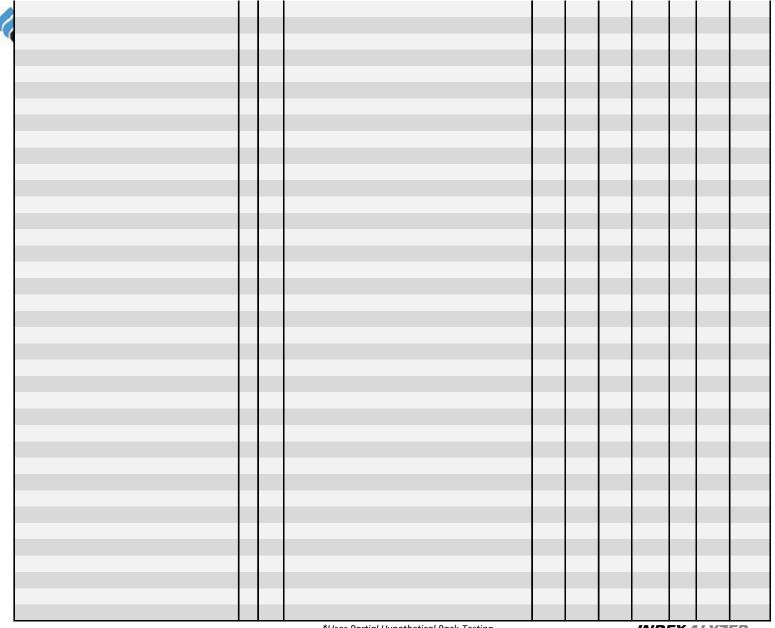
Powered by: INDEX ALYZER

*For agent use and allocation reccomendation purposes only. The Index Resource Center LLC and all affiliated companies will not be responsible for inaccuracies in this report. Rates are based on index movements starting ten years ago on the first business day of the month stated on this report moving forward ten years. Initial method rates are used. Future carrier rate changes are not considered. Crediting methods represented in this report may not be available in all states. The carrier[s] (insurance company/companies) listed on this report do not represent, nor claim assistance to the methods used, the data used, or the calculations used for the data on this report. Rates are all based upon maximum premium bands and maximum bonus. Bonuses may vary by annuitant age and state approval. Some indexes use hypothetical backtesting to acheive the ten years of performance. 'A.M. Best Financial Strength Rating: A- ('Excellent'), 4th highest out of 16

PAGE 2 11/16/21

Sample Report Continued

CARRIER/PRODUCT	BEST TER	M INDEX/RESET/CREDITING METHOD	BONUS	TRIG	CAP	SPREAD	PAR	FEE	RETURN



*Uses Partial Hypothetical Back-Testing

Powered by: INDEXALYZER

*For agent use and allocation reccomendation purposes only. The Index Resource Center LLC and all affiliated companies will not be responsible for inaccuracies in this report. Rates are based on index movements starting ten years ago on the first business day of the month stated on this report moving forward ten years. Initial method rates are used. Future carrier rate changes are not considered. Crediting methods represented in this report may not be available in all states. The carrier[s] (insurance company/companies) listed on this report do not represent, nor claim any assistance to the methods used, the data used, or the calculations used for the data on this report. Rates are all based upon maximum premium bands and maximum bonus. Bonuses may vary by annuitant age and state approval. Some indexes use hypothetical backtesting to acheive the ten years of performance. 'A.M. Best Financial Strength Rating: A- ("Excellent"), 4th highest out of 16 PAGE 3